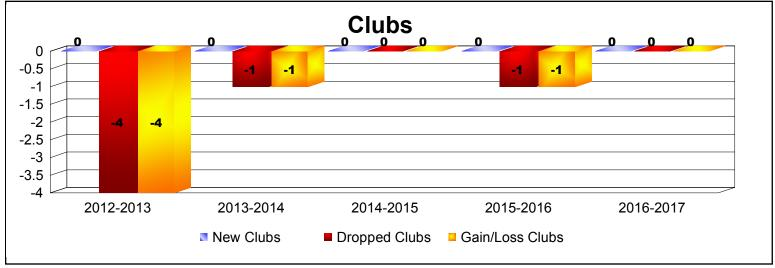
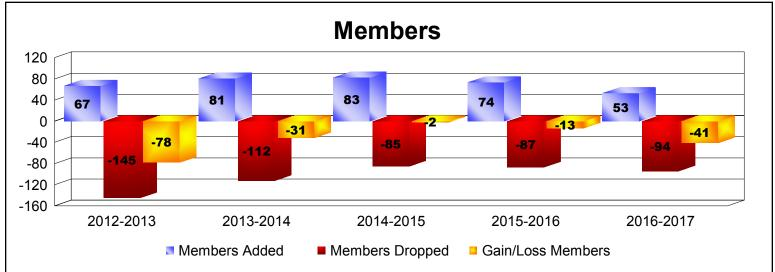
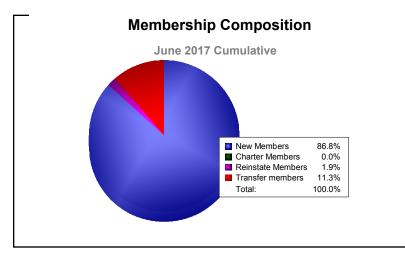
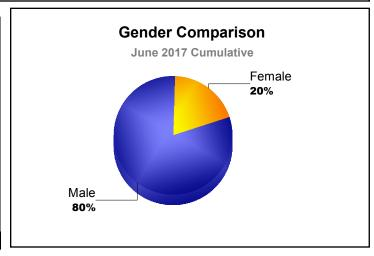
District 1 CN As of June 2017 Cumulative

Year	New Clubs	Dropped Clubs	Gain/ Loss Clubs	New Members	Charter Members	Reinstate Members	Transfer Members	Total Member Added	Total Members Dropped	Gain/ Loss Members
2012-2013	0	-4	-4	58	1	3	5	67	-145	-78
2013-2014	0	-1	-1	73	0	3	5	81	-112	-31
2014-2015	0	0	0	77	0	3	3	83	-85	-2
2015-2016	0	-1	-1	67	1	2	4	74	-87	-13
2016-2017	0	0	0	46	0	1	6	53	-94	-41
Average	0	-1	-1	64	0	2	5	72	-105	-33









MBR0065 Page 1 of 1 7/21/2017 12:52:18PM